



# T-M3100 Ultra-compact Wide Range DC Power Supply

### **APPLICATIONS**

- Research
- Multi-channel

- Design
- ATS

Verification

Your Power Testing Solution



# IT-M3100 series

### **Ultra-compact Wide Range DC Power Supply**







To meet increasing test demands from various industries, ITECH newly released IT-M3100 series is not only innovative in terms of product technology, but also from the perspective of industry application to provide complete innovative solutions. Breaking through the traditional tech limits, in the ultra compact size of only 1U Half-Rack, the unit can not only output 1500W, but also has high performance and versatility. It supports the master-slave parallel mode. The full range of models support multiple stacking and parallel connection by handily designing "leg" plug-in. Fit with rack mount kit to achieve the perfect use. This new series will empower the engineers with innovation and implement test technology advancements more quickly and more accurately.

The IT-M3100 series consists of 23 models, providing 8 voltages grades, and can be combined to achieve a variety of output power. It has a flexible modular architecture, independent multi-channel design, and supports synchronous operation. Users can configure each channel according to the test requirements of DUT, up to max. 16\*16 channels, to meet the needs of customized solutions. It has a wide range of application values and is suitable for a variety of applications such as research and development, design verification and automatic test systems intergration.

#### FEATURE

- 1U Half-Rack, Ultra-Compact Size
- · Adjustable rising/falling speed of output current, to meet various test applications
- High speed test, up to 10 times per second
- Up to 100 steps LIST operation, support output of various dynamic waveforms
- Support CC/CV loop speed and priority setting
- Parallel operation can be easily controlled by one unit
- Independent control of multi- channels, one communication card can control up to 16 channels, max.256 channels
- · Support output of different timings of each channel, can synchronize or delay the output, and supports the output of different ratios of voltage
- Support CANOPEN, LXI, SCPI, Modbus (Customized) and other protocols

- Five optional cards, providing RS232, CAN, LAN, GPIB, USB\_TMC, USB\_VCP, RS485, external analog and IO communication interfaces
- Support TRACE function, can draw voltage and current waveforms in real time (Supported by program)
- Battery charging test function
- Software watchdog provides more reliable and safe automatic battery test solution
- Various protection functions such as OVP, ±OCP, ±OPP, OTP, ensure secure testing
- Provide Inhibit pins to disable and restore the output of the power supply.

#### 20V/30V/60V

Model	Voltage	Current	Power
IT-M3110	20V	100A	400W
IT-M3120	20V	100A	850W
IT-M3130	20V	120A	1500W
IT-M3111	30V	70A	400W
IT-M3121	30V	70A	850W
IT-M3131	30V	100A	1500W
IT-M3112S	60V	20A	200W
IT-M3120S	60V	35A	800W

#### 80V/150V/300V

Model	Voltage	Current	Power
IT-M3112	80V	22A	400W
IT-M3122	80V	22A	850W
IT-M3132	80V	40A	1500W
IT-M3113	150V	12A	400W
IT-M3123	150V	12A	850W
IT-M3133	150V	20A	1500W
IT-M3114	300V	6A	400W
IT-M3124	300V	6A	850W
IT-M3134	300V	10A	1500W

#### 600V/1000V

Model	Voltage	Current	Power
IT-M3115	600V	3A	400W
IT-M3125	600V	3A	850W
IT-M3135	600V	5A	1500W
IT-M3116	1000V	3A	400W
IT-M3126	1000V	3A	850W
IT-M3136	1000V	3A	1500W

IT-M3100 Ultra-compact Wide Range DC Power Supply

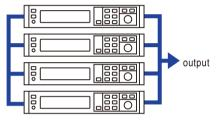
### Ultra-compacted - Only 1U Half-Rack

IT-M3100 series power supply is only 1U Half-Rack. But its maximum output power is up to 1500W. It has not only high power density, but also has high precision and resolution and reliable stability. The maximum output voltage is up to 1000V and maximum output current is up to 120A. Since the output voltage and current are restricted by limited power, lower current can get higher voltage and lower voltage can get higher current. One unit can be used in various applications.



### Parallel operation can be easily controlled by one unit

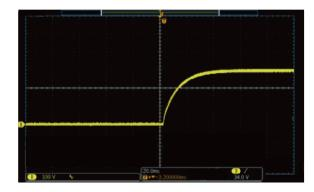
IT-M3100 is extensible. Users can have different current by units parallel connection. For parallel connection, the maximum units quantity is up to 4.



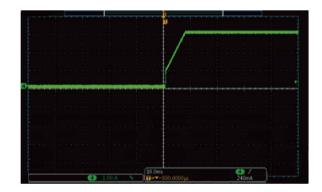
4 units IT-3120 parallel connection

### CC&CV Priority

IT-M3100 series keep the function of CC/CV priority. It can make the test easier especially for the applications like high speed power supply or no overshooting current. Users can get fast voltage rising time by CV priority mode. This is helpful in the high speed voltage test. Users can also choose CC priority mode to output no overshooting current. It's good for test DUT under CC working condition. This is used in various application field such as laser test, IC test, charge and discharge test, transient simulation of power supply in automotive electronics and so on.



CV priority, voltage without overshoot



CC priority, current without overshoot

### Synchronism


IT-M3100 has the function of synchronism between multiple channels. There are 3 options On/Off Track Duplicate. The synchronism works for On/Off, Save/Recall, Priority mode, rising or falling of voltage and current value setting and function of Protect. And the voltage change can be proportional between different units.

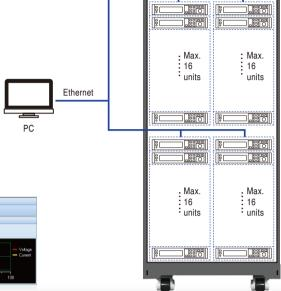
IT-M3100 Ultra-compact Wide Range DC Power Supply

#### Multi-channel independent control, maximum 256 channels

IT-M3100 Series is provided with independent multi-channel design. The channel sequence will be displayed when 16 units IT-M3100 combines to be a multi-channel power system. The user can control each unit independently by PC software when connecting the communication interface of one unit with PC. Each channel can be operated separately.

IT-M3100 supports maximum 16\*16 channels. One 37U rack case contains 64 channels. The user may test DUTs with different power ranges by parallel connection, making tests more flexible and device usage more efficient.





IT-M3100 multi-channel power supplies are widely used in production testing, multi-channel load aging system, integrated circuits etc. fields.

Application 1 When the product is powered by DC and need to do aging test by many channels, similar to DC-DC converter, the charge part of battery aging test, and circuit board etc., the multi-channel power supply is a must, to ensure the synchronization and output consistency. Meanwhile, the program command is much simpler for system test. The user needs to send many commands to control each power supply with traditional multiple units of power supplies. By using M3100, the user only need to synchronize multiple units, and send one command to control the master unit only.

Application 2 Nowadays, the development of integrated circuits tends to be miniaturized. Most of the AC input voltage requires multiple power supplies to realize. Normally a high-voltage main input and multiple voltage auxiliary inputs are required. The multi-channel power supply is needed to do AC input test. If adopts the traditional multiple power supply to multi-path mode physically, it will cause asynchronous control, and result in the circuit board not working. The M31 series adopts the synchronous trigger output function to ensure the synchronization of the output, effectively solve this problem.



### Modular design, flexible combination

IT-M3100 breaks through the shackles of traditional product design, with a patented design and side ventilation design. The flexible modular design makes it simple for IT-M3100 to stack directly, no need to purchase any accessories. The open structure brings users with different free combinations, just like blocks stacking, simple and convenient.





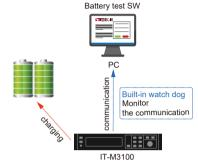
IT-M3100 Ultra-compact Wide Range DC Power Supply

### Battery Charging function

IT-M3100 series can test batteries with its battery charging function. The users can set different parameters as turn off conditions: voltage, current, capacity and charging time. When any of the above parameters meet the set condition, it will shut off the test automatically. During the process, the users can observe the voltage, charging time and capacity. Additionally, IT-M3100 can be operated with free software PV3100 to achieve reliable auto-test.

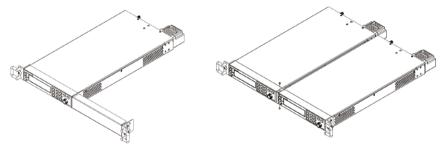






### Rack mount kit

IT-M3100 series adopts high density design with 1U Half-Rack space. Users may put 2-3 units on bench for initial tests at low power with less channels. When they need more power or more channels, it is convenient to use IT-E154 to gather one or multiple units IT-M3100 to install into the rack case. It is flexible for the customers to configure based on specific requirements to avoid waste.



### Optional accessory

IT-M3100 series rear panel provide below listed optional extension interfaces for users to choose. Optional rack mount kit is also available.

Pictures	Model	Interface
	IT-E1205	GPIB Interface
	IT-E1206	USB/LAN Interface
Tenns I	IT-E1207	RS-232/CAN Interface
	IT-E1208	Analogue interface /RS485 Interface
	IT-E1209	USB Interface



Standard rear panel



Rear panel with optional interface

### IT-M3100 Ultra-compact Wide Range DC Power Supply

		IT-M3110	IT-M3111	IT-M3112
Rated Output Value	Voltage	0~20V	0~30V	0~80V
(0°C-40°C)	Current	0~100A	0~70A	0~22A
(0 0 40 0)	Power	400W	400W	400W
Load Regulation	Voltage	≤0.01%+30mV	≤0.01%+20mV	≤0.01%+40mV
(% of Output+Offset)	Current	≤0.1%+100mA	≤0.1%+100mA	≤0.1%+20mA
Power Regulation	Voltage	≤0.01%+20mV	≤0.01%+20mV	≤0.01%+40mV
(% of Output+Offset)	Current	≤0.1%+100mA	≤0.1%+100mA	≤0.1%+20mA
	Voltage	1mV	1mV	10mV
Setup Resolution	Current	10mA	10mA	1mA
	Voltage	1mV	1mV	10mV
Readback Resolution	Current	10mA	10mA	1mA
Setting Accuracy	Voltage	≤0.03%+30mV	≤0.03%+20mV	≤0.03%+40mV
within 12 months 25°C±5°C ±( %of Output +Offset )	Current	≤0.1%+100mA	≤0.1%+70mA	≤0.1%+30mA
Readback Accuracy	Voltage	≤0.03%+20mV	≤0.03%+20mV	≤0.03%+40mV
within 12 months 25°C±5°C ±( %of Output +Offset )	Current	≤0.1%+100mA	≤0.1%+70mA	≤0.1%+30mA
Ripple	Voltage	≤80mVp-p	≤80mVp-p	≤100mVp-p
(20Hz -20MHz)	Current	≤100mArms	≤70mArms	≤ 40mArms
Setting Temperature	Voltage	100 PPM/ C +20mV	100 PPM/°C +20mV	100 PPM/ C +20mV
Coefficient ± (PPM/C+Offset)	Current	200 PPM/ C +30mA	200 PPM/°C+30mA	200 PPM/ C+30mA
Readback Temperature	Voltage	100 PPM/ C +20mV	100 PPM/°C +20mV	100 PPM/ C +20mV
Coefficient ± (PPM/C+Offset)	Current	200 PPM/ C +30mA	200 PPM/°C+30mA	200 PPM/ C +30mA
Rising Time (no load)	Voltage	≤60ms	≤80ms	≤80ms
Rising Time (CR full load)	Voltage	≤150ms	≤200ms	≤200ms
Falling Time (no load)	Voltage	≤1s	≤4s	≤4s
Falling Time (CR full load)	Voltage	≤300ms	≤300ms	≤300ms
Dynamic Mode		Output voltage is re-	stored to within 0.5% of the rated output voltage (109	%-90%load) ≤ 1ms
Working Tem.			0-40°C	
Dimension (mm)		504.5*234*57.2	504.5*234*57.2	485.6*233.5*57.2
Net. Weight		5Kg	5Kg	5Kg
			Parameter	
AO Innest	Voltage	99Vac~ 264Vac	99Vac~ 264Vac	99Vac~ 264Vac
AC Input	Frequency	47Hz~63Hz	47Hz~63Hz	47Hz~63Hz
Setup Stability-30min	Voltage	100 PPM/ C+10mV	100 PPM/°C+10mV	100 PPM/ C+10mV
(PPM+Offset)	Current	200 PPM/ C+50mA	200 PPM/°C +50mA	200 PPM/ C +50mA
Setup Stability-8h	Voltage	100 PPM/ C+10mV	100 PPM/°C+10mV	100 PPM/ C +10mV
(PPM+Offset)	Current	200 PPM/ C+50mA	200 PPM/°C +50mA	200 PPM/ C+50mA
Readback Stability-30min	Voltage	100 PPM/ C+10mV	100 PPM/°C+10mV	100 PPM/ C +10mV
(PPM+Offset)	Current	200 PPM/ C+70mA	200 PPM/°C+70mA	200 PPM/ C +70mA
Readback Stability-8h	Voltage	100 PPM/ C+10mV	100 PPM/°C+10mV	100 PPM/ C +10mV
(PPM+Offset)	Current	200 PPM/ C+70mA	200 PPM/°C+70mA	200 PPM/ C +70mA
Efficiency		76%	76%	76%
Remote Sense Compensat	tion Voltage	3V	3V	3V
Command Response Time		10~600ms	10~600ms	10~600ms
Power Factor		0.9	0.9	0.9
Maximum Input Current		6A	6A	6A
Maximum Input Apparent F	Power	600VA	600VA	600VA
		-10 ℃ ~70 ℃	-10℃~70℃	-10 ℃ ~70 ℃
Storage Tem.		-10 C ~ 70 C		
Storage Tem.  Protection		OVP/OCP/OTP	OVP/OCP/OTP	OVP/OCP/OTP

<sup>\*</sup>This information is subject to change without notice.

IT-M3100 Ultra-compact Wide Range DC Power Supply

		IT-M3113	IT-M3114	IT-M3115
Rated Output Value	Voltage	0~150V	0~300V	0~600V
(0°C-40°C)	Current	0~12A	0~6A	0~3A
(0 0 10 0)	Power	400W	400W	400W
Load Regulation	Voltage	≤0.01%+100mV	≤0.01%+100mV	≤0.01%+150mV
(% of Output+Offset)	Current	≤0.1%+20mA	≤0.1%+20mA	≤0.1%+20mA
Power Regulation	Voltage	≤0.01%+40mV	≤0.01%+150mV	≤0.01%+150mV
(% of Output+Offset)	Current	≤0.1%+20mA	≤0.1%+20mA	≤0.1%+20mA
0	Voltage	10mV	10mV	10mV
Setup Resolution	Current	1mA	1mA	1mA
	Voltage	10mV	10mV	10mV
Readback Resolution	Current	1mA	1mA	1mA
Setting Accuracy	Voltage	≤0.03%+75mV	≤0.03%+200mV	≤0.03%+200mV
within 12 months 25°C±5°C ±( %of Output +Offset )	Current	≤0.1%+10mA	≤0.1%+30mA	≤0.1%+30mA
Readback Accuracy	Voltage	≤0.03%+75mV	≤0.03%+200mV	≤0.03%+200mV
within 12 months 25°C±5°C ±( %of Output +Offset )	Current	≤0.1%+10mA	≤0.1%+30mA	≤0.1%+30mA
Ripple	Voltage	≤150mVp-p	≤300mVp-p	≤600mVp-p
(20Hz -20MHz)	Current	≤20mArms	≤50mArms	≤30mArms
Setting Temperature	Voltage	100 PPM/℃ +20mV	100 PPM/℃+100mV	100 PPM/ C+100mV
Coefficient ⊾ (PPM/℃+Offset)	Current	200 PPM/°C +30mA	200 PPM/ C+10mA	200 PPM/°C+10mA
Readback Temperature	Voltage	100 PPM/℃+20mV	100 PPM/℃+100mV	100 PPM/ C +100mV
Coefficient ± (PPM/°C+Offset)	Current	200 PPM/°C+30mA	200 PPM/ C +10mA	200 PPM/°C+10mA
Rising Time (no load)	Voltage	≤80ms	≤60ms	≤60ms
Rising Time (CR full load)	Voltage	≤200ms	≤200ms	≤200ms
Falling Time (no load)	Voltage	≤4s	≤6s	≤6s
Falling Time (CR full load)	Voltage	≤300ms	≤300ms	≤300ms
Dynamic Mode		Output voltage is re	stored to within 0.5% of the rated output voltage (10°	
Working Tem.			0-40°C	
Dimension (mm)			485.6*233.5*57.2	
Net. Weight			5Kg	
			Parameter	
	Voltage	99Vac~ 264Vac	99Vac~ 264Vac	99Vac~ 264Vac
AC Input	Frequency	47Hz~63Hz	47Hz~63Hz	47Hz~63Hz
Setup Stability-30min	Voltage	100 PPM/℃+10mV	100 PPM/℃+30mV	100 PPM/℃+30mV
(PPM+Offset)	Current	200 PPM/°C+50mA	200 PPM/°C+60mA	200 PPM/℃+60mA
Setup Stability-8h	Voltage	100 PPM/℃+10mV	100 PPM/℃+30mV	100 PPM/℃+30mV
(PPM+Offset)	Current	200 PPM/°C+50mA	200 PPM/ C+60mA	200 PPM/℃+60mA
Readback Stability-30min	Voltage	100 PPM/℃+10mV	100 PPM/℃+30mV	100 PPM/℃+30mV
(PPM+Offset)	Current	200 PPM/℃+70mA	200 PPM/°C+60mA	200 PPM/℃+60mA
Readback Stability-8h	Voltage	100 PPM/℃+10mV	100 PPM/℃+30mV	100 PPM/℃+30mV
(PPM+Offset)	Current	200 PPM/°C+70mA	200 PPM/℃+60mA	200 PPM/℃+60mA
Efficiency		76%	76%	76%
Remote Sense Compensa	tion Voltage	3V	3V	3V
Command Response Time		10~600ms	10~600ms	10~600ms
Power Factor		0.9	0.9	0.9
Maximum Input Current		6A	6A	6A
Maximum Input Apparent Power		<b>**</b> ' '		
Maximum Input Apparent F	Power	600VA	bUUVA	60UVA
	Power	600VA -10 ℃ ~70 ℃	600VA -10 ℃ ~70 ℃	600VA -10 ℃ ~70 ℃
Maximum Input Apparent F Storage Tem. Protection	Power	600VA -10 ℃ ~70 ℃ OVP/OCP/OTP	-10 C ~70 C OVP/OCP/OTP	-10 °C ~70 °C OVP/OCP/OTP

<sup>\*</sup>This information is subject to change without notice.

### IT-M3100 Ultra-compact Wide Range DC Power Supply

		IT-M3120	IT-M3121	IT-M3122
Rated Output Value	Voltage	0~20V	0~30V	0~80V
0 °C -40 °C )	Current	0~100A	0~70A	0~22A
,	Power	850W	850W	850W
oad Regulation	Voltage	≤0.01%+30mV	≤0.01%+20mV	≤0.01%+40mV
% of Output+Offset)	Current	≤0.1%+100mA	≤0.1%+100mA	≤0.1%+20mA
ower Regulation	Voltage	≤0.01%+20mV	≤0.01%+20mV	≤0.01%+40mV
% of Output+Offset)	Current	≤0.1%+100mA	≤0.1%+100mA	≤0.1%+20mA
. 5	Voltage	1mV	1mV	10mV
etup Resolution	Current	10mA	10mA	1mA
	Voltage	1mV	1mV	10mV
eadback Resolution	Current	10mA	10mA	1mA
etting Accuracy	Voltage	≤0.03%+20mV	≤0.03%+20mV	≤0.03%+40mV
ithin 12 months 25°C±5°C ( %of Output +Offset )	Current	≤0.1%+100mA	≤0.1%+70mA	≤0.1%+30mA
eadback Accuracy	Voltage	≤0.03%+20mV	≤0.03%+20mV	≤0.03%+40mV
ithin 12 months 25°C±5°C ( %of Output +Offset )	Current	≤0.1%+100mA	≤0.1%+70mA	≤0.1%+30mA
ipple	Voltage	≤80mVp-p	≤80mVp-p	≤100mVp-p
0Hz -20MHz)	Current	≤100mArms	≤70mArms	≤ 40mArms
etting Temperature	Voltage	100 PPM/°C+20mV	100 PPM/°C+20mV	100 PPM/°C+20mV
oefficient (PPM/C+Offset)	Current	200 PPM/°C+30mA	200 PPM/°C+30mA	200 PPM/°C+30mA
eadback Temperature	Voltage	100 PPM/°C+20mV	100 PPM/°C+20mV	100 PPM/°C+20mV
oefficient (PPM/C+Offset)	Current	200 PPM/°C+30mA	200 PPM/°C+30mA	200 PPM/°C+30mA
ising Time (no load)	Voltage	≤60ms	≤80ms	≤80ms
ising Time (ICR full load)		≤150ms	≤200ms	≤200ms
alling Time (no load)	Voltage	≤1s	≤4s	≤20011s ≤4s
alling Time (CR full load)	-	≤300ms	≤300ms	≤300ms
ynamic Mode			stored to within 0.5% of the rated output voltage (109	
orking Tem.			0-40°C	
imension (mm)		504.5*234*57.2	504.5*234*57.2	485.6*233.5*57.2
et. Weight		5Kg	5Kg	5Kg
ot. Worght		Jing	Parameter	Sity
	Voltage 1	176Vac~ 264Vac (rated power)	176Vac~ 264Vac (rated power)	176Vac~ 264Vac (rated power)
C Input	Voltage 2	99Vac~ 121Vac (600W)	99Vac~ 121Vac (600W)	99Vac~ 121Vac (600W)
oput	Frequency	47Hz~63Hz	47Hz~63Hz	47Hz~63Hz
etup Stability-30min	Voltage	100 PPM/°C+10mV	100 PPM/ C+10mV	100 PPM/°C+10mV
(PPM+Offset)	Current	200 PPM/°C+50mA	200 PPM/C+50mA	200 PPM/°C+50mA
etup Stability-8h	Voltage	100 PPM/°C+10mV	100 PPM/C+10mV	100 PPM/ C+10mV
(PPM+Offset)	Current	200 PPM/°C+50mA	200 PPM/ C +50mA	200 PPM/C+50mA
<u> </u>	Voltage	100 PPM/°C+10mV	100 PPM/C+10mV	100 PPM/C+10mV
eadback Stability-30min (PPM+Offset)	Current	200 PPM/°C+70mA	200 PPM/°C+70mA	200 PPM/ C+70mA
	Voltage	100 PPM/°C+10mV	100 PPM/C+10mV	100 PPM/°C+10mV
eadback Stability-8h (PPM+Offset)	Current		200 PPM/C+70mA	200 PPM/ C+70mA
<u> </u>	Ourient	200 PPM/°C+70mA	82%	82%
fficiency emote Sense Compensa	tion Voltage	82%		
emote Sense Compensa ommand Response Time		3V	3V 10~600ms	3V
· · · · · · · · · · · · · · · · · · ·	·	10~600ms		10~600ms
ower Factor		0.98	0.98	0.98
laximum Input Current	Power	11A	11A	11A
laximum Input Apparent	owei	1000VA	1000VA	1000VA
torage Tem.		-10°C~70°C	-10 °C ~70 °C	-10 °C ~70 °C
Protection		OVP/OCP/OTP	OVP/OCP/OTP	OVP/OCP/OTP
Protection Solation ( output to groun		500V	500V	500V

<sup>\*</sup>This information is subject to change without notice.

IT-M3100 Ultra-compact Wide Range DC Power Supply

		IT-M3123	IT-M3124	IT-M3125
Rated Output Value	Voltage	0~150V	0~300V	0~600V
0 °C-40 °C)	Current	0~12A	0~6A	0~3A
,	Power	850W	850W	850W
oad Regulation	Voltage	≤0.01%+100mV	≤0.01%+100mV	≤0.01%+150mV
% of Output+Offset)	Current	≤0.1%+20mA	≤0.1%+20mA	≤0.1%+20mA
ower Regulation	Voltage	≤0.01%+40mV	≤0.01%+150mV	≤0.01%+150mV
% of Output+Offset)	Current	≤0.1%+20mA	≤0.1%+20mA	≤0.1%+20mA
. 5	Voltage	10mV	10mV	10mV
etup Resolution	Current	1mA	1mA	1mA
	Voltage	10mV	10mV	10mV
eadback Resolution	Current	1mA	1mA	1mA
etting Accuracy	Voltage	≤0.03%+75mV	≤0.03%+200mV	≤0.03%+200mV
rithin 12 months 25°C±5°C ( %of Output +Offset )	Current	≤0.1%+10mA	≤0.1%+30mA	≤0.1%+10mA
eadback Accuracy	Voltage	≤0.03%+75mV	≤0.03%+200mV	≤0.03%+200mV
ithin 12 months 25°C±5°C ( %of Output +Offset )	Current	≤0.1%+10mA	≤0.1%+30mA	≤0.1%+10mA
ipple	Voltage	≤150mVp-p	≤300mVp-p	≤600mVp-p
:0Hz -20MHz)	Current	≤ 20mArms	≤50mArms	≤30mArms
etting Temperature	Voltage	100 PPM/°C+20mV	100 PPM/°C+100mV	100 PPM/°C+100mV
oefficient (PPM/C+Offset)	Current	200 PPM/°C+30mA	200 PPM/°C+10mA	200 PPM/°C+10mA
eadback Temperature	Voltage	100 PPM/°C+20mV	100 PPM/°C+100mV	100 PPM/°C+100mV
oefficient	Current	200 PPM/°C+30mA	200 PPM/°C+10mA	200 PPM/°C+10mA
(PPM/C+Offset)	Voltage	≤80ms	≤60ms	
ising Time (no load) ising Time (CR full load)		≤ 200ms	≤ 200ms	≤60ms
alling Time (On Idii Idad)	Voltage		≤200ms ≤6s	≤200ms
alling Time (CR full load)	-	≤4s		≤6s
ynamic Mode	Voltago	≤ 300ms	≤300ms stored to within 0.5% of the rated output voltage (10°	≤300ms ≤300ms
/orking Tem.		Output voltage is rec	0-40°C	70 00 70 00 dd <u>1</u> 11110
imension (mm)			485.6*233.5*57.2	
let. Weight			5Kg	
et. Weight			Parameter	
	Voltage 1	176Vac~ 264Vac (rated power)	176Vac~ 264Vac (rated power)	176Vac~ 264Vac (rated power)
C Input	Voltage 2	99Vac~ 121Vac (600W)	99Vac~ 121Vac (600W)	99Vac~ 121Vac (600W)
O Input	-	47Hz~63Hz	47Hz~63Hz	47Hz~63Hz
atun Ctability 20min	Frequency	100 PPM/°C+10mV	100 PPM/°C+30mV	100 PPM/°C+30mV
etup Stability-30min (PPM+Offset)	Voltage		200 PPM/°C+60mA	200 PPM/°C+60mA
	Current	200 PPM/°C+50mA		
etup Stability-8h (PPM+Offset)	Voltage	100 PPM/°C+10mV	100 PPM/°C+30mV	100 PPM/°C+30mV
<u> </u>	Current	200 PPM/°C+50mA	200 PPM/°C+60mA	200 PPM/°C+60mA
eadback Stability-30min	Voltage	100 PPM/°C+10mV	100 PPM/°C+30mV	100 PPM/°C+30mV
(PPM+Offset)	Current	200 PPM/°C+70mA	200 PPM/°C+60mA	200 PPM/°C+60mA
eadback Stability-8h	Voltage	100 PPM/°C+10mV	100 PPM/°C+30mV	100 PPM/°C+30mV
(PPM+Offset)	Current	200 PPM/°C+70mA	200 PPM/°C+60mA	200 PPM/°C+60mA
fficiency		82%	82%	82%
emote Sense Compensa		3V	3V	3V
ommand Response Time	:	10~600ms	10~600ms	10~600ms
ower Factor		0.98	0.98	0.98
I !		11A	11A	11A
·			1000VA	1000VA
·	Power	1000VA		
Maximum Input Apparent I	Power	1000VA -10°C~70°C	-10°C~70°C	-10°C~70°C
Maximum Input Current Maximum Input Apparent I Storage Tem. Protection	Power			-10°C~70°C OVP/OCP/OTP

<sup>\*</sup>This information is subject to change without notice.

### IT-M3100 Ultra-compact Wide Range DC Power Supply

		IT-M3130	IT-M3131	IT-M3132
Rated Output Value	Voltage	0~20V	0~30V	0~80V
0 °C -40 °C )	Current	0~120A	0~100A	0~40A
,	Power	1500W	1500W	1500W
oad Regulation	Voltage	0.005%+3mV	0.005%+3mV	0.004%+5mV
% of Output+Offset)	Current	≤50mA	≤40mA	≤10mA
ower Regulation	Voltage	0.001%+2mV	0.001%+2mV	0.001%+5mV
% of Output+Offset)	Current	≤40mA	≤30mA	≤10mA
. 5	Voltage	1mV	1mV	1mV
etup Resolution	Current	1mA	1mA	1mA
	Voltage	1mV	1mV	1mV
eadback Resolution	Current	1mA	1mA	1mA
etting Accuracy	Voltage	≤0.03% + 0.02%F.S.	≤0.03% + 0.02%F.S.	≤0.03% + 0.02%F.S.
rithin 12 months 25°C±5°C ( %of Output +Offset )	Current	≤0.1% + 0.1%F.S.	≤0.1% + 0.1%F.S.	≤0.05% + 0.05%F.S.
eadback Accuracy	Voltage	≤0.03% + 0.02%F.S.	≤0.03% + 0.02%F.S.	≤0.03% + 0.02%F.S.
ithin 12 months 25°C±5°C ( %of Output +Offset )	Current	≤0.1% + 0.1%F.S.	≤0.1% + 0.1%F.S.	≤ 0.05% + 0.05%F.S.
ipple	Voltage	≤50mV	≤50mV	≤ 0.03 /0 + 0.03 /01 .5. ≤ 140mV
0Hz -20MHz)	Current	≤120mA	≤100mA	≤ 40mA
etting Temperature	Voltage	≤20PPM/°C	≤ 20PPM/°C	≤20PPM/°C
oefficient	Current	≤50PPM/°C	≤50PPM/°C	≤20PPM/C ≤50PPM/C
(PPM/C+Offset) eadback Temperature	Voltage	≤20PPM/°C	≤20PPM/°C	≤20PPM/°C
oefficient	Current	≤50PPM/°C	≤50PPM/°C	
(PPM/C+Offset)	Voltage			≤50PPM/°C
ising Time (no load)	-	≤60ms	≤60ms	≤60ms
ising Time (CR full load)	Voltage	≤150ms	≤150ms	≤150ms
alling Time (no load) alling Time (CR full load)	Voltage	≤2s	≤2s	≤2s
	voitage	≤200ms	≤200ms	≤200ms
ynamic Mode		≤1ms	≤1ms	≤1ms
orking Tem.		0~40°C	0~40°C	0~40°C
imension (mm)		234W*505D*58H	234W*505D*58H	234W*505D*58H
et. Weight		(6±0.5) Kg	(6±0.5) Kg	(6±0.5) Kg
	V 11 1		Parameter	470)/ 2011/ ( )
	Voltage 1	176Vac~264Vac (rated power)	176Vac~264Vac (rated power)	176Vac~264Vac (rated power)
C Input	Voltage 2	99Vac~ 121Vac (decrease to 750W)	99Vac~121Vac (decrease to 750W)	99Vac~ 121Vac (decrease to 750W)
	Frequency	47Hz~63Hz	47Hz~63Hz	47Hz~63Hz
etup Stability-30min	Voltage	0.01%+2mV	0.01%+2mV	0.01%+8mV
(PPM+Offset)	Current	0.03%+35mA	0.03%+35mA	0.01%+10mA
etup Stability-8h	Voltage	0.01%+2mV	0.01%+2mV	0.01%+10mV
(PPM+Offset)	Current	0.03%+40mA	0.03%+40mA	0.01%+10mA
eadback Stability-30min	Voltage	0.01%+2mV	0.01%+2mV	0.01%+8mV
(PPM+Offset)	Current	0.03%+35mA	0.03%+35mA	0.01%+10mA
eadback Stability-8h	Voltage	0.01%+2mV	0.01%+2mV	0.01%+10mV
(PPM+Offset)	Current	0.03%+35mA	0.03%+35mA	0.01%+10mA
fficiency		89%	89%	89%
emote Sense Compensa	tion Voltage	≤3V	≤3V	≤3V
ommand Response Time		5ms	5ms	5ms
ower Factor		0.99	0.99	0.99
aximum Input Current		12A	12A	12A
laximum Input Apparent I	Power	1800VA	1800VA	1800VA
Storage Tem.	-			
<del>-</del>		-10°C~70°C	-10°C~70°C	-10°C~70°C
Protection		OVP/OCP/OTP/OPP/UVP/UCP Sense	OVP/OCP/OTP/OPP/UVP/UCP Sense	OVP/OCP/OTP/OPP/UVP/UCP Sense
solation ( output to groun		500VDC	500VDC	500VDC

<sup>\*</sup>This information is subject to change without notice.

IT-M3100 Ultra-compact Wide Range DC Power Supply

		IT-M3133	IT-M3134	IT-M3135
lated Output Value	Voltage	0~150V	0~300V	0~600V
0 °C-40 °C)	Current	0~20A	0~10A	0~5A
	Power	1500W	1500W	1500W
oad Regulation	Voltage	0.004%+12mV	0.004%+20mV	0.004%+30mV
of Output+Offset)	Current	≤5mA	≤3mA	≤1.5mA
ower Regulation	Voltage	0.001%+10mV	0.001%+10mV	0.001%+20mV
of Output+Offset)	Current	≤5mA	≤3mA	≤1.5mA
atus Decelution	Voltage	10mV	10mV	10mV
etup Resolution	Current	1mA	1mA	1mA
	Voltage	10mV	10mV	10mV
eadback Resolution	Current	1mA	1mA	1mA
etting Accuracy	Voltage	≤0.03% + 0.02%F.S.	≤0.03% + 0.02%F.S.	≤0.03% + 0.02%F.S.
thin 12 months 25°C±5°C %of Output +Offset )	Current	≤0.05% + 0.05%F.S.	≤0.05% + 0.05%F.S.	≤0.05% + 0.05%F.S.
adback Accuracy	Voltage	≤0.03% + 0.02%F.S.	≤0.03% + 0.02%F.S.	≤0.03% + 0.02%F.S.
thin 12 months 25°C±5°C %of Output +Offset )	Current	≤0.05% + 0.05%F.S.	≤0.05% + 0.05%F.S.	≤0.05% + 0.05%F.S.
ople	Voltage	≤150mV	≤300mV	≤600mV
OHz -20MHz)	Current	≤20mA	≤10mA	≤10mA
etting Temperature	Voltage	≤20PPM/°C	≤20PPM/°C	≤20PPM/°C
oefficient (PPM/°C+Offset)	Current	≤50PPM/°C	≤50PPM/℃	≤50PPM/°C
eadback Temperature	Voltage	≤20PPM/°C	≤20PPM/℃	≤20PPM/°C
pefficient	Current	≤50PPM/°C	≤50PPM/°C	≤50PPM/°C
(PPM/C+Offset)	Voltage	≤60ms	≤60ms	≤50FFW/ C ≤60ms
sing Time (no load) sing Time (CR full load)	Voltage	≤ 150ms	≤150ms	≤ 150ms
alling Time (on load)	Voltage	≤ 1301118 ≤ 2s	≤ 130ms ≤ 2s	
alling Time (CR full load)	-	≤200ms	≤25 ≤200ms	≤2s ≤200ms
ynamic Mode	Tonago	≤200118 ≤1ms	≤200ms ≤1ms	
orking Tem.		≥ IIIs 0~40 °C	≤ ms 0~40°C	≤1ms
mension (mm)		234W*505D*58H	234W*505D*58H	0~40°C
et. Weight				234W*505D*58H
at. Weight		(6±0.5) Kg	(6±0.5) Kg  Parameter	(6±0.5) Kg
	Voltage 1	176Vac~264Vac (rated power)	176Vac~264Vac (rated power)	176Vac~264Vac (rated power)
Innut	Voltage 2	99Vac~ 121Vac (decrease to 750W)	99Vac~ 121Vac (decrease to 750W)	99Vac~ 121Vac (decrease to 750W)
CInput	-	, ,	, , ,	, , ,
Otaliilla 00i-	Frequency	47Hz~63Hz	47Hz~63Hz	47Hz~63Hz
etup Stability-30min PPM+Offset)	Voltage	0.01%+10mV	0.01%+60mV	0.01%+80mV
	Current	0.01%+4mA	0.01%+2.5mA	0.01%+1.6mA
etup Stability-8h PPM+Offset)	Voltage	0.01%+12mV	0.01%+75mV	0.01%+100mV
<u> </u>	Current	0.01%+4mA	0.01%+2.5mA	0.01%+1.6mA
eadback Stability-30min	Voltage	0.01%+10mV	0.01%+60mV	0.01%+80mV
(PPM+Offset)	Current	0.01%+4mA	0.01%+2.5mA	0.01%+1.6mA
eadback Stability-8h	Voltage	0.01%+12mV	0.01%+75mV	0.01%+100mV
PPM+Offset)	Current	0.01%+4mA	0.01%+2.5mA	0.01%+1.6mA
ficiency		89%	89%	88%
emote Sense Compensa	_	≤3V	≤3V	≤3V
ommand Response Time		5ms	5ms	5ms
Power Factor		0.99	0.99	0.99
		12A	12A	12A
aximum Input Current				
aximum Input Current	Power	1800VA	1800VA	1800VA
aximum Input Current aximum Input Apparent I	Power	1800VA -10°C~70°C	1800VA -10°C∼70°C	1800VA -10°C~70°C
aximum Input Current aximum Input Apparent I torage Tem. rotection	Power			

<sup>\*</sup>This information is subject to change without notice.

### IT-M3100 Ultra-compact Wide Range DC Power Supply

		IT-M3116	IT-M3126	IT-M3136
Rated Output Value	Voltage	0~1000V	0~1000V	0~1000V
0 °C-40 °C)	Current	0~3A	0~3A	0~3A
0 0 40 0)	Power	0~400W	0~850W	0∼1500W
oad Regulation	Voltage	0.004%+30mV	0.004%+30mV	0.004%+30mV
% of Output+Offset)	Current	≤0.8mA	≤0.8mA	≤0.8mA
ower Regulation	Voltage	0.004%+30mV	0.004%+30mV	0.004%+30mV
% of Output+Offset)	Current	≤0.8mA	≤0.8mA	≤0.8mA
	Voltage	100mV	100mV	100mV
etup Resolution	Current	1mA	1mA	1mA
	Voltage	100mV	100mV	100mV
eadback Resolution	Current	1mA	1mA	1mA
etting Accuracy	Voltage	≤0.02% + 0.02%F.S.	≤0.02% + 0.02%F.S.	≤ 0.02% + 0.02%F.S.
ithin 12 months 25°C±5°C	Current	≤ 0.05% + 0.05%F.S.	≤ 0.05% + 0.05%F.S.	≤0.05% + 0.05%F.S.
( %of Output +Offset ) eadback Accuracy	Voltage	≤ 0.02% + 0.02%F.S.	≤0.02% + 0.02%F.S.	≤0.03% + 0.03% i.s. ≤0.02% + 0.02%F.S.
rithin 12 months 25°C±5°C	Current	≤ 0.05% + 0.05%F.S.	≤0.05% + 0.05%F.S.	
( %of Output +Offset ) ipple	Voltage	≤0.05% + 0.05%F.S. ≤1000mV	≤0.05% + 0.05% F.S. ≤1000 mV	≤0.05% + 0.05%F.S.
ippie !0Hz -20MHz)	Current	≤ 1000mV ≤5mA	≤ 1000 mV ≤ 5mA	≤1000mV
etting Temperature	Voltage			≤5mA
oefficient		≤20PPM/°C	≤20PPM°C	≤20PPM/°C
(PPM/C+Offset) eadback Temperature	Current	≤50PPM/°C	≤50PPM/°C	≤50PPM/°C
oefficient .	Voltage	≤20PPM/°C	≤20PPM/°C	≤20PPM/°C
(PPM/°C+Offset)	Current	≤50PPM/°C	≤50PPM/°C	≤50PPM/°C
ising Time (no load)	Voltage	≤60ms	≤60ms	≤60ms
ising Time (CR full load)		≤300ms	≤150ms	≤150ms
alling Time (no load)	Voltage	≤2s	≤2S	≤2s
alling Time (CR full load)	Voltage	≤200ms	≤200ms	≤200ms
ynamic Mode		≤1ms	≤1ms	≤1ms
orking Tem.		0~40°C	0~40°C	0~40°C
imension (mm)		234W*505D*58H	234W*505D*58H	234W*505D*58H
et. Weight		(6±0.5) Kg	(6±0.5) Kg	(6±0.5) Kg
			Parameter	
	Voltage 1	99Vac~264Vac (rated power)	176Vac~264Vac (rated power)	176Vac~264Vac (rated power)
C Input	Voltage 2	/	99Vac~121Vac (decrease to 750W)	99Vac~ 121Vac (decrease to 750W)
	Frequency	47Hz~63Hz	47~63Hz	47Hz~63Hz
etup Stability-30min	Voltage	0.005%+60mV	0.005%+60mV	0.005%+60mV
(PPM+Offset)	Current	0.01%+0.9mA	0.01%+0.9mA	0.01%+0.9mA
etup Stability-8h	Voltage	0.005%+60mV	0.005%+60mV	0.005%+60mV
(PPM+Offset)	Current	0.01%+0.9mA	0.01%+0.9mA	0.01%+0.9mA
eadback Stability-30min	Voltage	0.005%+60mV	0.005%+60mV	0.005%+60mV
(PPM+Offset)	Current	0.01%+0.9mA	0.01%+0.9mA	0.01%+0.9mA
eadback Stability-8h	Voltage	0.005%+60mV	0.005%+60mV	0.005%+60mV
(PPM+Offset)	Current	0.01%+0.9mA	0.01%+0.9mA	0.01%+0.9mA
fficiency		81%	82%	88%
emote Sense Compensa	tion Voltage	≤3V	≤3V	≤3V
ommand Response Time		≤3v 5ms	5ms	5ms
ower Factor			0.98	0.99
aximum Input Current		0.98		
laximum Input Current Iaximum Input Apparent I	Power	6A	6A	12A
	OMEI	500VA	1000VA	1800VA
Storage Tem.		-10°C~70°C	-10°C~70°C	-10°C~70°C
-				
rotection		OVP/OCP/OTP/OPP/UVP/UCP Sense 1200VDC	OVP/OCP/OTP/OPP/UVP/UCP Sense 1200VDC	OVP/OCP/OTP/OPP/UVP/UCP Sense 1200VDC

<sup>\*</sup>This information is subject to change without notice.